



# Sound and music expression **COURSE GUIDE**

**BACHELOR IN FILMMAKING** Course 2023/2024





### Course data

Duration	Annual
Credits	6 ECTS
Modality	In-person
Language	English
Faculty	Filmmaking

# Course presentation

Processes, techniques and technologies for live sound recording in film and music concepts related to film narrative.

# Student competencies

Competency Code	Description	
CG01	Utilize different historical, sociologic, cultural and/or artistic sources in the creation of audiovisual projects.	
CG04	Know the various applications of the technological resources from the field of audiovisual creation.	
CG05	Understand the concepts of photography, the creation of the film image and audiovisual language from an artistic and technical perspective.	
CG06	Develop in professional practice a professional ethic based on esthetic, environmental and diversity observation and sensibility.	
CG08	Develop critical discourse in the field of audiovisual creation with attention to cultural, social and artistic changes.	
CE03	Know the production workflows of the audiovisual industry	
CE04	Understand filmmaking in an open, multi-directional manner, from the forms and formats that are intrinsically related to the entertainment industry, to more expressive manifestations that explore avant-garde aesthetics and/or auteur philosophies.	
CE05	Understand filmmaking in relation to the contemporary artistic and cultural panorama.	
CE14	Create coherent film discourses that are suited to different genres and languages by means of a logical association of image and sound.	





# Learning outcomes

Upon completion of this course, each student must be able to:

- 01- Identify key films and directors from various stages of the history of audiovisual media, as well Identify the various dramatic and technical aspects of a fragment of a given audiovisual work.
- 02- Identify different stylistic traits and match them to film genres and styles.
- 03- Apply different sound capture and recording techniques in different contexts and/or environments.
- 04- Analyze the relationship between music and image.
- 05- Select musical content that is appropriate to the meaning that one wants to give in a visual
- 06- Develop a drama proposal in relation to sound.
- 07- Develop an artistic sensibility in relation to film sound.
- 08- Describe different concepts of sound in an audiovisual work, both artistic and technical.
- 09- Establish a professional dialogue with a music composer.
- 10- Know the sound chain in film, and its different professions.


### Teaching methodology

MD1	Participatory masterclass.
MD2	Case studies and discussion.
MD3	Problem resolution and discussion of results.
MD5	Cooperative and collaborative learning.
MD6	Tutoring and monitoring.

### Course content

	MODULE I   SOUND
	1. Sound in cinema.
	Basic direct sound setups for film.
	3. Sound capture concepts and techniques.
	4. Introduction to microphone techniques and equipment.
	5. Sound equipment and accessories.
	6. Recording formats.
	7. Multi-channel sound systems.
	MODULE II   MUSIC
Content	1. Musical concepts.
Comen	2. Music for the stage.
	3. Synchrony and synchresis.
	4. Empathic and anempathic music.
	5. Atmospheres, rhythms, tone and instrumentation.
	6. Interactions between music and image.
	7. Musical references and re-use of material.
	8. Music as an element of unity.
	9. Continuity effect.
	10. Relationship between director and composer.





### Learning activities

AF1	Theoretical and practical classes.	21 h
AF2	Classroom/laboratory exercises and practicals.	12 h
AF3	Design and execution of artistic creation projects (individual or group).	3 h
AF4	Art appreciation activities: attendance at seminars, visits to exhibitions or viewing of visual/audiovisual works.	12 h
AF5	Research activities: search and selection of documentation, reading of supporting material and bibliographic and visual references.	60 h
AF6	Academic tutoring.	6 h
AF7	Evaluation.	6 h
AF8	Self-study of theoretical content and independent preparation of practical work and activities.	60 h

### Assessment

#### GENERAL ASSESSMENT CRITERIA

#### CONTINUOUS ASSESSMENT SYSTEM

Non-attendance to more than 20% of class sessions and activities may lead to failure of the course and disqualification from the regular assessment period. The teaching team decides how this rule is applied.

#### **MARKS**


Continuous Assessment is a comprehensive assessment of each student's results judged on the assessment criteria described in the following section, on a scale of 0 to 10 as provided in current legislation.

Students wishing to bring up their grade in the extraordinary/re-assessment period must first contact the Registrar's Office to expressly waive in writing all of the marks they obtained in the regular assessment period. Their final assessment mark will be the mark obtained in re-assessment.

#### SPELLING AND EXPRESSION

Spelling and written expression are taken into account in the marking of written examinations and assignments. Written examinations cannot contain more than 2 spelling errors or 10 accent errors (omitted or misplaced). Assignments completed outside of the classroom may not contain more than 1 error.





#### UNIVERSITY WRITTEN REPORTS

These must have a title page, table of contents and bibliography listing at least 4 sources. These works must be original. Excerpts from other authors must be properly cited. Demonstrable plagiarism is an academic offence. If one student copies the work of another student, both shall be held accountable.

#### SPECIFIC ASSESSMENT CRITERIA

#### REGULAR ASSESSMENT PERIOD

In this course, absence to more than 20% of class sessions and activities will lead to failure of the course and disqualification from the regular assessment period. 

A minimum mark of 5.0 on all assessment tasks is required. If the mark obtained on any one of the assessment tasks is below that minimum, the weighted average mark for this course will not be calculated.


The teaching team will provide the details/specifications on the content or submission of assessment tasks; this information will be given in class or in a document made available to the student on the Virtual Course Space (in Spanish, Aula Virtual).

In submitting assignments, students must meet the deadlines set by the teaching team.

Assessment task (*)	Task description	% of final mark
SE1 In-class tests and examinations (oral and/or written).		40%
SE2 Assignments and projects.		30%
SE3  Continuous assessment: weekly tasks and homework, periodical reports, problem resolution.		20%
SE5 Attitude and participation.		10%
		100%

<sup>(\*)</sup> Records and evidence of all of the assessment tasks (writings, recordings, etc.) listed in this table will be kept and filed in the Registrar's Office.





#### EXTRAORDINARY/RE-ASSESSMENT PERIOD

Students that do not pass the course in the term it is delivered can attempt again in the extraordinary/re-assessment period, except in cases where the characteristics of the course make this impossible.

The teaching team will inform the student of the assessment tasks that will need to be done in re-assessment. The teaching team can decide whether to maintain the marks of 5.0 and above the student received over the course and in the regular assessment period.

#### **REVIEW OF ASSESSMENT MARKS**

As set out in the TAI School of the Arts Student Handbook.

Resources

RECOMMENDED BIBLIOGRAPHY

RECOMMENDED FILMOGRAPHY

RECOMMENDED WEBSITES

REQUIRED MATERIALS FOR THE COURSE

VISITS, MASTER CLASSES, EVENTS AND ADDITIONAL WORKSHOPS

Programmed by TAI and related to the course.